


### Market Design and Operations Working Group

**Meeting 3** 



#### AGENDA FOR TODAY

- Introduction and recap
- Energy scheduling & dispatch follow up matters
- Essential System Services review
- RCM Update

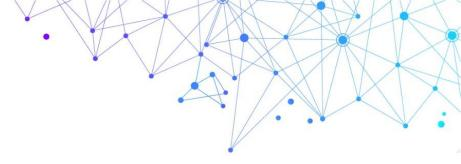
Note: Meeting will be recorded to assist with minute taking.

#### **GROUND RULES**

- There is a large amount of material to work through in the workshop today, and the session chair will try to keep us on time in order to have sufficient time for discussion
- Should it not be possible to get through all the material within the available workshop time, a second session may be scheduled depending on the amount of material remaining and availability of attendees, or alternatively feedback may be provided out of session
- Questions/issues raised should be relevant to the material discussed today, although questions/issues affecting other areas of reform will still be captured
- We will attempt to capture all questions/answers discussed during the session today, for circulation after the workshop along with these slides
- All feedback/discussion is relevant, if attendees do not have a chance to ask a question or raise an issue, please feel free to contact marketdesign.wg@@treasury.wa.gov.au

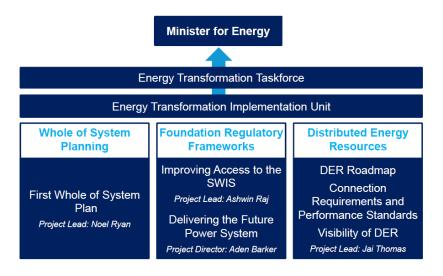
#### MINUTES AND ACTIONS FROM PREVIOUS SESSION

- AEMO document on Interim Pathway to enable the registration of energy storage systems published on MDOWG website June 2019
- Energy scheduling and dispatch Facility Aggregation and FSIPs

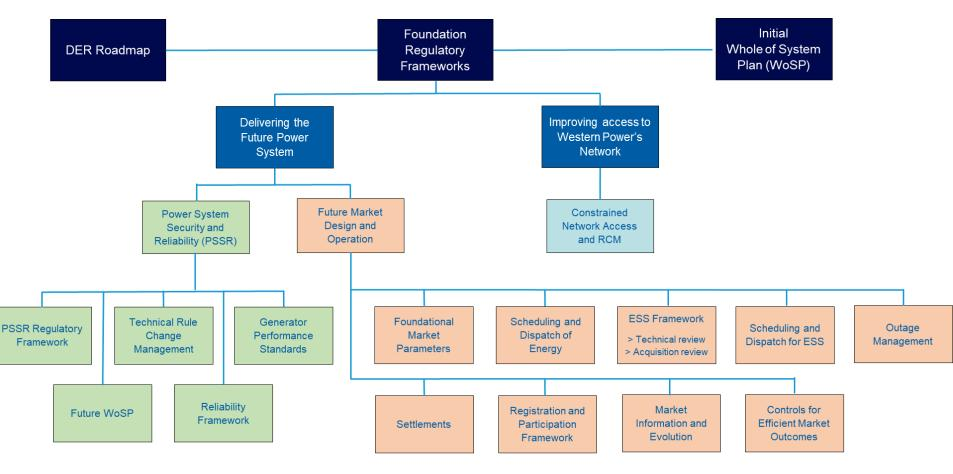


#### **REFORM UPDATE**

- The Minister has formed the Energy Transformation Taskforce supported by the Energy Transformation Implementation Unit (ETIU) to implement the Government's Energy Transformation Strategy
- The Taskforce is led by an Independent Chair.



#### FOUNDATION REGULATORY FRAMEWORKS



ESS: Essential System Services RCM: Reserve Capacity Mechanism

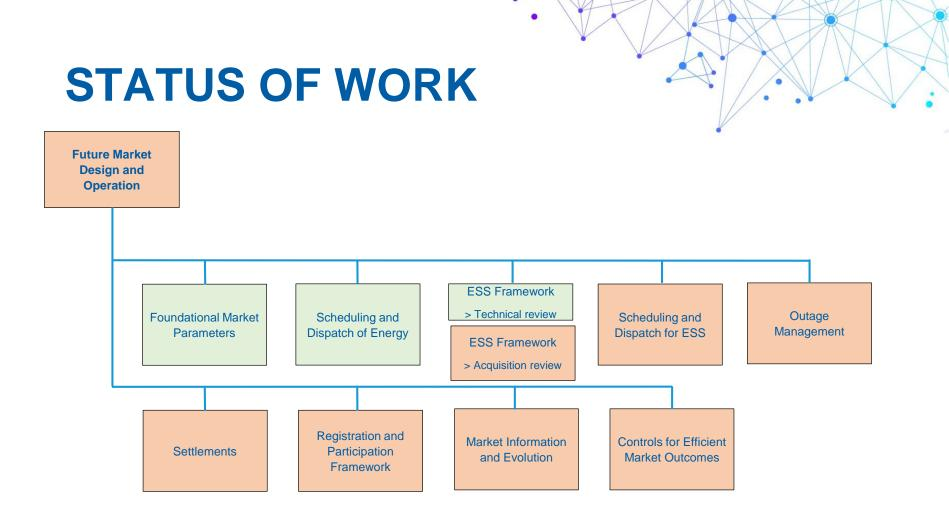
### **CONSULTATION PROCESS**

- MDOWG and PSOWG will remain the primary avenues for consultation with industry on design options and recommendations
- ETIU, AEMO and other industry bodies will continue to collaborate to develop design options
- ETIU will continue to chair the MDOWG and AEMO the PSOWG
- All design recommendations are to be endorsed by the Taskforce
- Information Papers will be published

### **DESIGN DECISIONS REGISTER**

- Traffic light reporting
- Hyperlinks to information papers
- Published on ETIU website

Market design feature	Information Paper	Drafting Instructions	Proposed Amending Rules drafted
Fully security- constrained dispatch	Hyperlink to paper	Status of completion	Status of completion Hyperlink to rules
Facility bidding and dispatch	XAMP	I F ONI	Υ
Co-optimisation of energy and at least some essential system services			

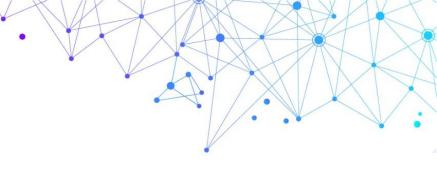


Papers on the green-shaded items are planned to be published in early August

#### **RECAP OF FOUNDATIONAL MARKET PARAMETERS**

- Core design features of the new market:
  - Security constrained economic dispatch (SCED)
  - Individual facility bidding and dispatch
  - Co-optimisation of energy and at least some essential system services
- Supported by:
  - Reduced gate closure 15 minutes at market start going down to zero in 6 months
  - 5-minute dispatch interval
  - Ex-ante pricing

#### RECAP



- Other design features:
  - Single zone hub and spoke network model
  - Single reference node at a load centre Southern Terminal
  - Single market price
  - Both as-generated and sent-out dispatch arrangements possible
  - Settlement design items:
    - 5-min settlement
    - Weekly settlement
    - Whether NWM approach should change
  - Retain constrained-on payments
  - Remove constrained-off payments
  - STEM retained
  - Redefine market power controls in light of other market design changes



#### **ENERGY SCHEDULING AND DISPATCH – FOLLOW UP MATTERS**

#### CONTENTS

- Facility aggregation examples
- Fast start inflexibility profiles

### **FACILITY AGGREGATION (1)**

Offer granularity is the level of detail at which information about each facility is made visible to the market clearing engine

Current state

- Synergy offers as a portfolio into market clearing processes
- Some other facilities represent a single generating unit, some represent a number of aggregated generating units
- Essential system services are cleared separately in advance of energy
- Intermittent generators injecting at a common network connection point must be aggregated. Aggregation of others at AEMO discretion

Future state

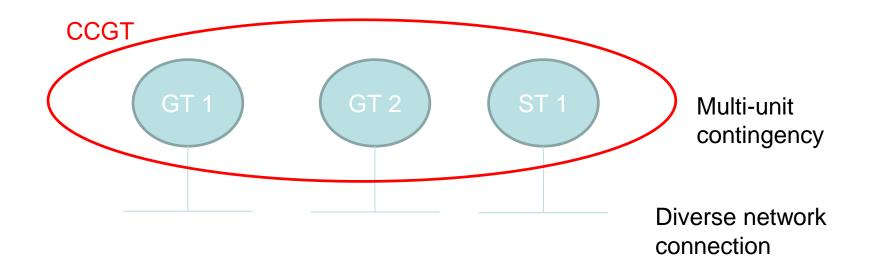
- 5-min security constrained dispatch requires facility dispatch for Synergy
- Least-cost dispatch of energy and Essential System Services requires them to be co-optimised together

### **FACILITY AGGREGATION (2)**

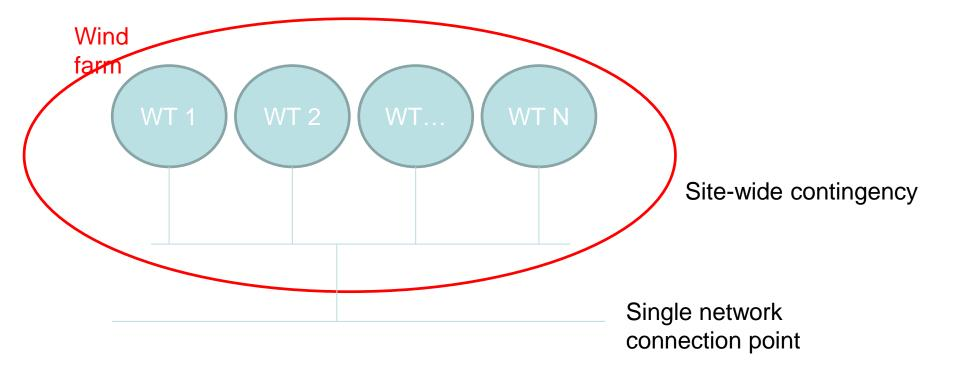
Considerations:

- Offers must be sufficiently granular to make trade-offs visible to MCE
- Aggregation of large generators would change real-time AS results
- Credible contingency may cover multiple generating units (CCGT)
  Proposal:
- SCADA visibility and standing data required at generating unit level
- Facility aggregation mandatory where credible contingency is a multiple generating unit outage for reasons other than network connectivity
- Facility aggregation permitted where electrically co-located and ESS results are unlikely to be affected (AEMO discretion)

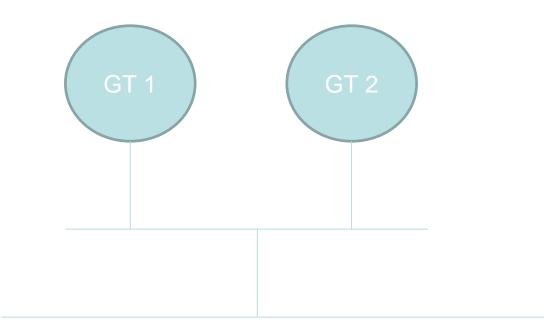
#### EXAMPLE 1: CCGT – AGGREGATION MANDATORY



#### **EXAMPLE 2: WIND FARM – AGGREGATION MANDATORY**



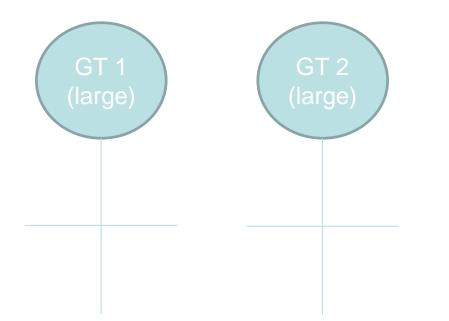
#### EXAMPLE 3: TWO LARGE UNITS, SINGLE CONNECTION - AGGREGATION MANDATORY



Side-wide contingency

Single network connection point

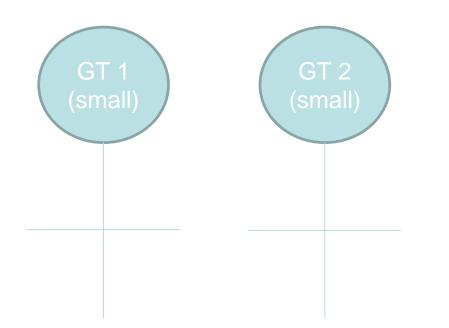
#### EXAMPLE 4: TWO LARGE UNITS, DIVERSE CONNECTION – AGGREGATION PROHIBITED



No unit dependency

Diverse network connections at same electrical location

#### EXAMPLE 5: TWO SMALL UNITS, SAME ELECTRICAL LOCATION – AGGREGATION OPTIONAL (AEMO DISCRETION)



No unit dependency

Diverse network connections at same electrical location

### TREATMENT OF FAST START UNITS (1)

Current state

- System management commits Synergy facilities
- Other participants reflect commitment decisions in offer structure
- Facilities sometimes receive dispatch instructions they cannot meet (within startup window, or to less than min running), but this is infrequent

Future state

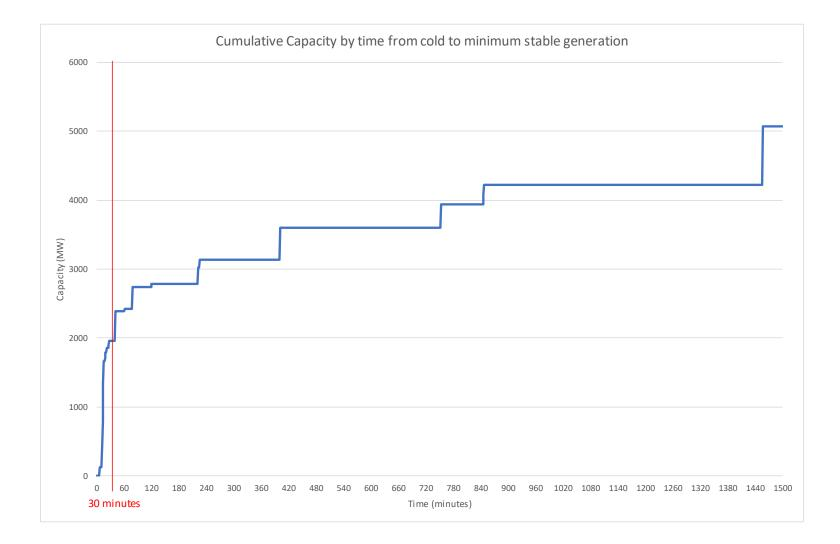
- SM will no longer manually commit Synergy facilities
- Shortened dispatch interval reduces the time for response
- Participants will continue to make their own commitment decisions, but incidence of unachievable dispatch instructions could increase, particularly for fast start units
- Useful to have optional mechanism by which the MCE can reflect the limitations of fast start facilities

# **TREATMENT OF FAST START UNITS** (2)

Considerations

- Mechanism only reflects facility capability, not start costs
- MCE does not optimise across time, but profiles respected across intervals
- Large proportion of WEM fleet can start quickly
  - No facilities can start and reach minimum running within 5 minutes
  - 19 facilities (1600MW) could reach minimum running level within 15 minutes
  - Another 10 facilities (400MW) could reach minimum running within 30 minutes
  - Only two facilities between 30 and 60 minutes
- Respecting startup profiles would reduce likelihood of dispatch instructions that cannot be followed, and help flexible plant to be efficiently used in the real-time market

#### WEM FLEET START CAPABILITY



# **TREATMENT OF FAST START UNITS** (4)

Design proposal

- Participants can choose to opt-in facilities with start-to-min-running time of 30 minutes or less
- Opt-in facilities submit a start-up inflexibility profile
- Commitment based on the next-but-one 5 minute dispatch interval (e.g. the 5-10 minute interval)
- Clearing engine will dispatch according to startup profile until minimum running reached
- Facilities required to follow startup profile and are not permitted to re-bid to avoid starting up
- Facilities operating within inflexibility profile not eligible to set price
- Facilities not compensated for losses if market price dips while operating within inflexibility profile.

Further work

- Need to consider power system security implications for scenarios where the startup of a facility fails
- Need to consider longer startup facilities (likely through other mechanisms such as Pre-Dispatch and PASA)

#### **QUESTIONS/FEEDBACK**

• Please email marketdesign.wg@treasury.wa.gov.au



## Essential System Services – Part 1

3 July 2019

#### CONTENTS

- 1. Introduction: Why do we need to review ESS?
- New technical framework for Essential System Services^
- 3. Approach to Contingency Frequency Response
- 4. Evaluation of technical options
- 5. Other ESS
- 6. Next steps

^ Essential System Services captures all services that can be used to maintain system security and reliability. This new term reflects the essential nature and applicability of such services to the entire system. 27

#### **Introduction – why review ESS?**

#### **HOW DO WE ACQUIRE ESS TODAY?**

Category	Current Ancillary Services	Purpose	Size	Market compen sation (\$ '19)	Acquisition method
1. System- wide Frequency Control	Connection obligations for freq resp	Helps to maintain frequency stability	0~20MW	\$0m	Mandated in technical rules
	LFAS	Correct supply/demand forecast error	72MW up 72MW down	\$79m	Bidding Market and Synergy mandated (Backup LFAS)
	SR	Stabilise frequency after contingency	~238MW	\$22.5m	Synergy mandated default, contracts for cheaper providers
	LRR		120MW	\$1m	
2. Locational Services	dss (aemo)	Special services not available via other means, e.g. voltage support additional to network/NCS.	OMW	\$0	Contract (tendered)
	NCS (Western Power)	Network augmentation alternative, (e.g. reliability improvement)	N/A	N/A	N/A
	System restart	Re-energise SWIS after cascade failure	3 facilities (geog. diverse)	\$1m	Contract (tendered)
3. Emergency & Scarcity Response	Emergency Response	Secure power system operation/restoration	N/A	\$0m	Powers of direction in WEM rules 29

#### **DRIVERS FOR CHANGE**

Energy transformation means power system is changing in both demand and supply

#### **Technical**

Aggregate power system physical characteristics and service requirements evolving Traditional equipment has different needs and capabilities from new fleet New technologies can provide system services in different ways

#### Market / economic

Inefficiencies in existing dispatch of AS Lack of providers/ineffective entry and exit signals New opportunity for co-optimisation of Energy and ESS

#### Policy

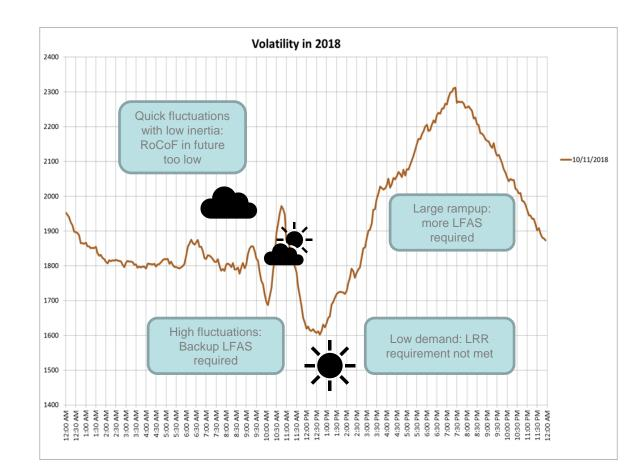
Introduction of Synergy facility bidding & dispatch DER roadmap WoSP

#### **Operational**

Security Constrained Economic Dispatch Gate closure much closer to real time Introduction of 5 minute dispatch

### INCREASING LOAD PROFILE VOLATILITY CREATES URGENCY

- LOW DEMAND CHALLENGES
- DECREASING INERTIA LEVELS



#### WHAT IS THE PROBLEM?

#### **Overall problem**

The current ancillary services framework is inadequate for the current and future environment in respect of speed of response, duration, and service types (frequency, local/voltage, emergency).

This is because the current and future environment will have different (more challenging) power system dynamics, as a consequence of:

- the increase of DER and utility scale renewable generation
- the decline of synchronous generation
- the opportunities for service provision by new technologies.

#### **Problem areas**

Lack of diversity in participation

No co-optimisation with energy

Suboptimal acquisition methods

Cost inefficiencies and lack of transparency

Alignment and clarity of regulatory instruments and standards

#### **Sub-problems**

- Non-scheduled generators unable to participate fully in ESS
- DER opportunities are restricted
- Barriers to entry by utility storage
- Synergy is the default provider. Market concentration and network access limitations discourages new entrants
- Absence of Synergy facility bidding means that automated co-optimisation between energy and AS is not possible,
- No price driven competition with administered Synergy prices
- No price driven competition with Synergy admin prices
- Prices have increased over recent years but cause is unclear
- Current acquisition methods don't stimulate new technologies, DER, to participate in ESS provision
- Difficult to design for a new future without benchmarks
- The existing market based procurement mechanism for LFAS lacks transparency and effective pricing review mechanisms
- Uncertainty about effective cost allocation
- Emergency powers do not specify obligations and cost recovery arrangements for participants
- NCS vs. DSS → Western Power vs. AEMO accountabilities
- Network investments as a means to provide ESS
- DSO market participation is not possible.

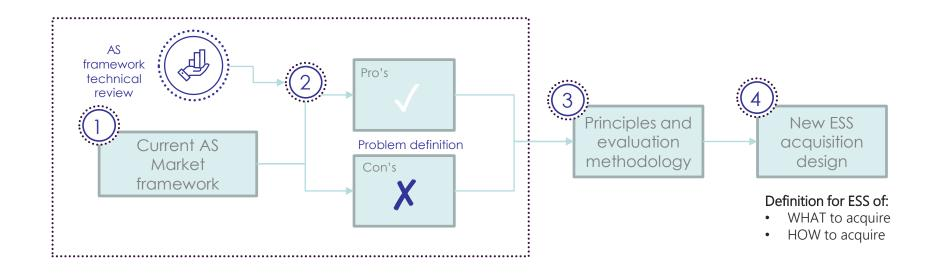
### DEFINING THE FUTURE: CORE QUESTIONS

What services will we have?

For each service:

- How much do we need to acquire?
- What is the method for determining real-time requirements?
- How do we acquire the service (mandate/real-time market/contract market)?
- How is the service operationalised for dispatch?
- How will the costs be recovered?
- How will we monitor compliance?

#### APPROACH TO ANSWERING THE QUESTIONS





#### **ESS technical framework**

#### ESS TECHNICAL FRAMEWORK REVIEW

Category	Current Ancillary Services (AS)	Expected Future Essential System Services (ESS)			
1. Frequency Control	Technical Rules (connection obligations for frequency response)	Connection Standards (include Generator Performance Standards)			
	Load Following Ancillary Service (LFAS)	Frequency Regulation Area of			
	Spinning Reserve Service (SR) Load Rejection Reserve (LRR)	Primary Frequency Response (under 2 and 6 seconds) + RoCoF			
		Secondary Frequency Response			
2. Locational and other Services	Dispatch Support Services (AEMO)	Further assessment necessary			
	Network Control Services (Western Power)				
	Black start	System restart (linked to the system restart standard)			
3. Emergency Response	WEM Rule 7B.3.8. System Management can set aside LFAS and Balancing Merit Order to operate the SWIS in a reliable and safe manner	System Management will retain powers to direct operation in emergency conditions.			

### CHANGING DEFINITIONS FOR CONTINGENCY RESPONSE

- Current definitions are defined by initial response time and duration of sustain. Eg Spinning Reserve:
- Respond within 6 seconds, sustain for 60 seconds
- Respond within 60 seconds, sustain for 6 minutes
- Respond within 6 minutes, sustain for 15 minutes

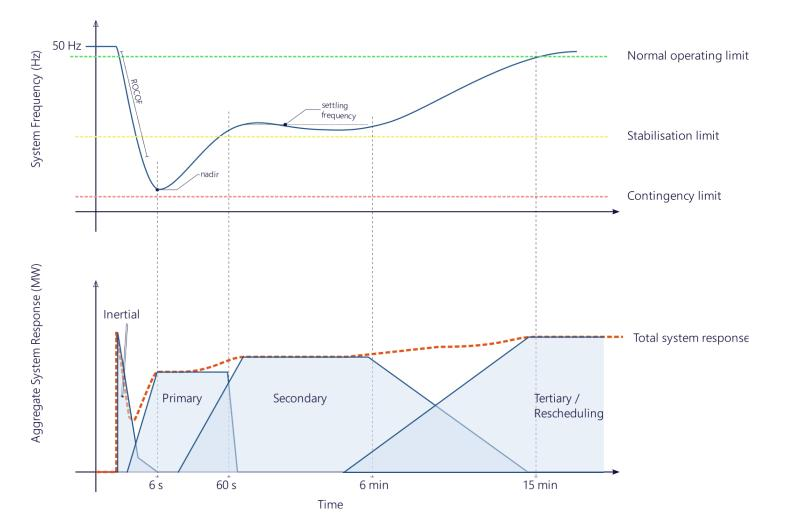
Enablement decisions use a flat MW figure.

In the future power system, the critical period will be inside 6 seconds, due to:

- the direct relationship between total system inertia, RoCoF and required quantum of reserve (therefore likely cost)
- the changing capabilities of connected services.
- Therefore, service definitions will be defined using the response required from the system to meet FOS (a required response curve).

#### **REQUIRED CONTINGENCY RESPONSE CURVE**

- Primary phase to arrest divergence and limit nadir
- Secondary phase to settle frequency
- Tertiary phase restore to normal limit

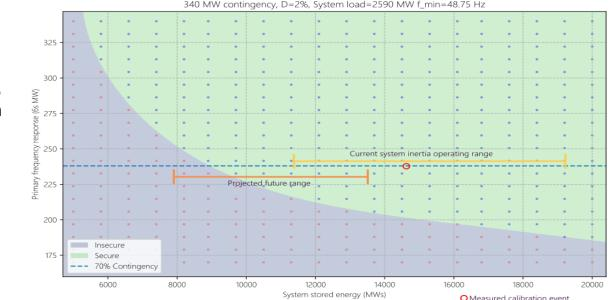


38

### RELATIONSHIP BETWEEN INERTIA AND PFR

As presented at PSOWG and captured in the Contingency Frequency Response in the SWIS paper<sup>^</sup>, there is also a relationship between available inertia and required PFR:

For a given contingency size, the required level of PFR can be reduced as the inertial response is increased (and vice versa)



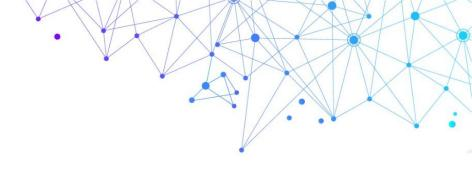
Paper published - https://www.erawa.com.au/cproot/20175/2/2019.02.11%20--%20Presentation%204%20--%20Contingency%20Response%20in%20the%20WEM%20-%20AEMO.PDF

### **COMMONALITY BETWEEN PFR AND** SFR

There is also a potential commonality between PFR and SFR

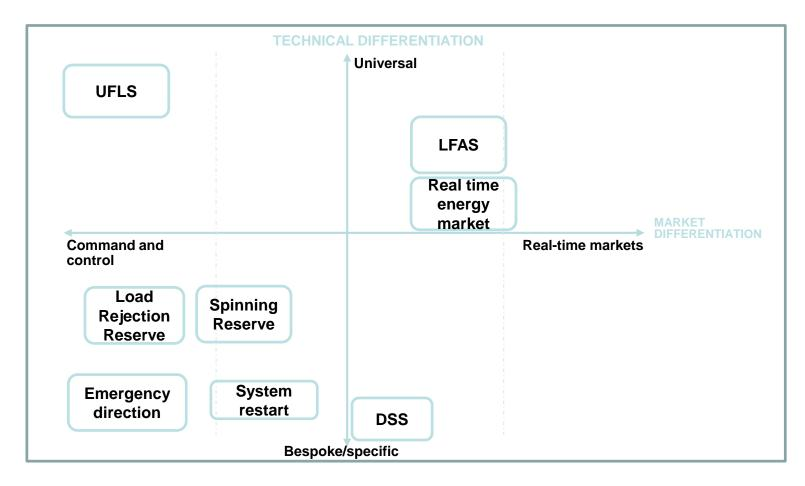
- PFR operates automatically to prevent the frequency from falling too far (keeping the system operating within the Frequency Operating Standards)
- SFR responds to instructions issued by AEMO to "take over" from PFR and move the frequency back towards 50Hz

Many facilities can provide **both** PFR and SFR, responding both automatically and in response to AGC instructions and sustaining/ increasing their response over the full timeframe.

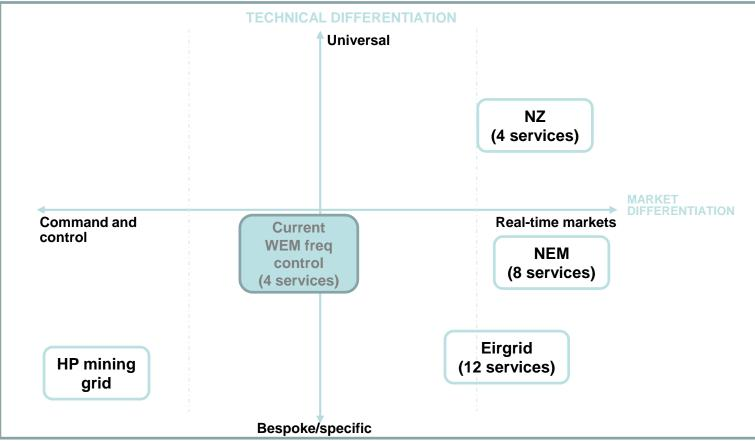


## Approach to contingency response

### 2 DIMENSIONS OF SEGMENTATION – CURRENT WEM SERVICES



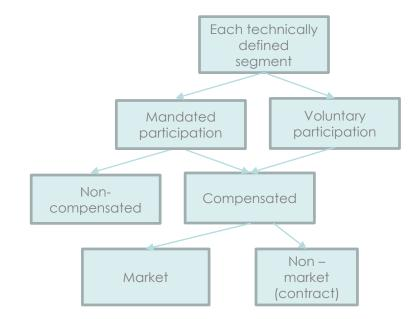
### 2 DIMENSIONS OF SEGMENTATION – INTERNATIONAL FREQUENCY CONTROL SERVICES



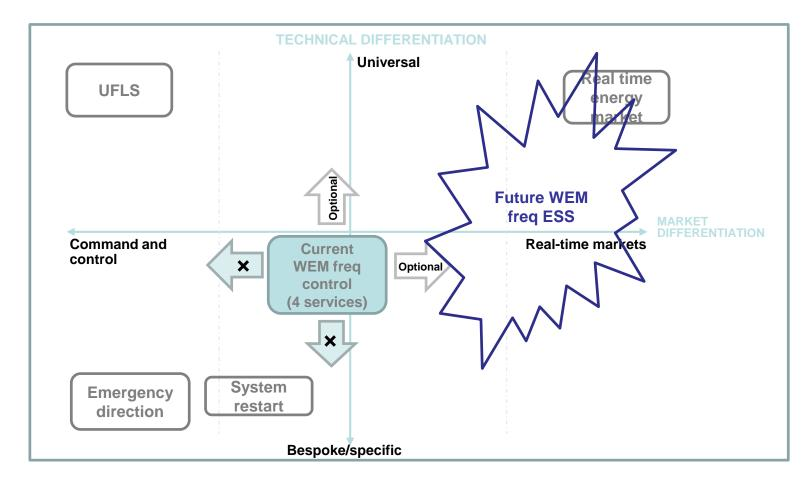
### TECHNICAL DIFFERENTIATION FOR FREQUENCY RESPONSE

#### **Segmentation options** PFR, local, PFR, local, SFR, AGC, Speed / duration under 2 under 6 TFR, AGC seconds seconds Single curve SFR + TFR, AGC, Machine control PFR, local over 4 second response, min. 5 min duration Increasing number of distinct services Single curve Forecast error / fuel Response /event type Inertia Ramp service without inertia volatility Contingency, local, Mandated response, Regulation, AGC, min. local, deadband single curve 5 minute duration System needs Frequency control

### SECOND SEGMENTATION: ACQUISITION METHOD



### 2 DIMENSIONS WITH EXPECTED FEASIBLE SOLUTION SPACE



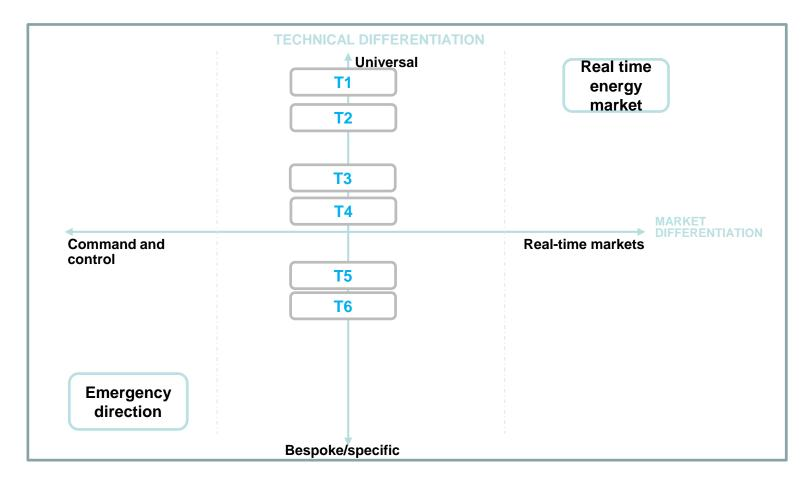
### TECHNICAL SEGMENTATION OPTIONS FOR CONTINGENCY RESPONSE

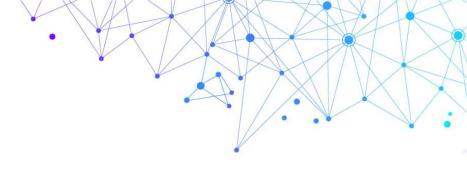
All options deliver frequency operating standard

#	Specification	Time segments
T1	One contingency response service (single response curve or two equivalent response curves)	0.25 s to 15 min
Т2	T1+RoCoF	
Т3	Two contingency response services, segmented by time	a) 0.25s to 2s b) 2s to 15 min
Τ4	T3+RoCoF	
Т5	Three contingency response services, segmented by time	a) 0.25s to 2s b) 2s to 60s c) 60 s to 15 min
Т6	T5+RoCoF	

Question: What are your thoughts on contingency reserve segmentation? 47

### **TECHNICAL OPTIONS MAPPED**





# Evaluation of technical options

Meeting the design principles

### **GUIDING PRINCIPLES OF REFORM**

All design features:

- Measured against WEM objectives
- Fit-for-purpose for WEM, learning from best practice approaches in other jurisdictions
- Align control and responsibility for market outcomes to empower entities able to effect an outcome to do so
- Avoid unnecessary cost impost and administrative/regulatory burden (consider practicality of implementation)
- Avoid complexity if no demonstrable benefit
- Improve transparency of information and outcomes

### **KEY PRINCIPLES FOR ESS ACQUISITION**

- Allow delivery of a secure power system
- Ensure they are compatible with foundation design decision of cooptimisation
- Maximise use of diverse fleet capability (both existing and future)
- Do so at efficient overall system cost
- Support effective ex-ante control and ex-post monitoring of efficient market outcomes
- Minimise regulatory burden
- Be practical to implement and operationalise

### ANALYSIS OF SEGMENTATION OPTIONS

Thank you for contribution to data to support the detailed modelling work.

Modelling will kick off once that data is in, and will run over three months (including assumptions document) to quantify the overall case for change, as well as options within areas such as this one.

Currently exploring implications and drivers between options using simpler methods until data available.

### **INITIAL HIGH LEVEL ASSESSMENT**

Key considerations for segmentation

Option	Can it deliver a secure system?	Can it be cooptimised?	Is all facility capability accessible?	Compliance burden	Efficient overall cost?	Supports efficient market outcomes?
T1	Yes	Yes	Work	Lowest		
T2	Yes	Yes	underway	Low		
Т3	Yes	Yes	Yes	Moderate	TDO	TDO
T4	Yes	Yes	Yes		TBC	TBC
T5	Yes	Yes	Yes	Higher		
Т6	Yes	Yes	Yes	Highest		

### **DRIVERS AND DYNAMICS**

- In general, the more that individual facilities vary in their ability to deliver responses in each part of the curve from a single cost base, the more value can be generated from increased numbers of segments.
- Conversely, if facilities can meet the requirements of the whole curve from the same cost base (e.g. start and run cost for GTs), the benefits of increased segmentation of contingency response are limited.

When assessing impacts of segmentation, we want to avoid:

- opportunity to game
- increased complexity of market power monitoring and control

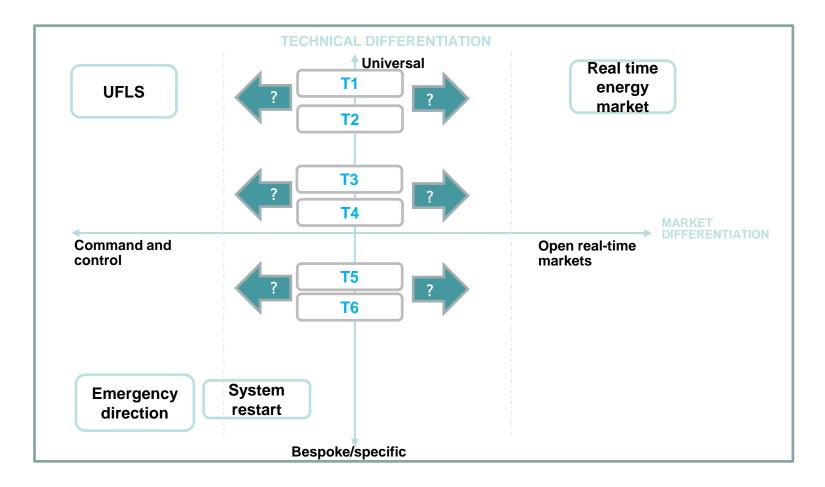
To assist in narrowing down options, we have developed a simple cooptimisation model to explore facilities offering services based on pricing derived from the current definition of SRMC.

### INITIAL RESULTS FROM SIMPLE MODEL

Given the following assumptions:

- Secondary reserve MW requirement > primary reserve MW requirement
- Variability in capabilities, i.e. some units can provide more primary than secondary reserve
- ESS offers constructed based on short run cost (including start cost if applicable)
- If we then introduce random fluctuations around offers to reflect imperfect knowledge, and perform a simple cooptimisation of energy and reserve classes, we can gather some potential design insight.
- **Implications**: it may be possible for a greater number of contingency reserve markets to drive undesirable outcomes. To be confirmed using data from participants.

### NEXT STEP: ACQUISITION OPTIONS FOR SUITABLE TECHNICAL OPTIONS



### **NEXT STEPS**

Contingency response:


- accreditation
- operationalisation
- cost recovery
- compliance and monitoring
- market power implications

Other ESS acquisition (regulation, locational) Scheduling and dispatch arrangements



### **RCM Update**

3 July 2019



### **PROJECT MILESTONES**

